
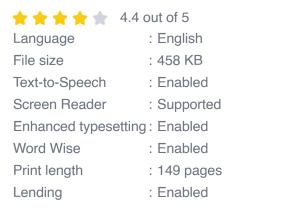
Twaddle-Free Education: Unlocking the True Potential of Students

In today's rapidly evolving world, the traditional education system is increasingly falling short of preparing students for the challenges and opportunities that lie ahead. Too often, classrooms are filled with rote memorization, rigid curricula, and a stifling emphasis on test scores.

Twaddle-Free Education offers a revolutionary alternative to this outdated approach. It is a philosophy and a set of practices that prioritize critical thinking, creativity, and lifelong learning. By breaking free from educational dogma, Twaddle-Free Education empowers students to become independent learners, problem solvers, and innovators who can thrive in any situation.



A Twaddle-Free Education: An Introduction to Charlotte Mason's Timeless Educational Ideas by Deborah Taylor-Hough





Key Principles of Twaddle-Free Education

- Focus on critical thinking: Twaddle-Free Education teaches students to question assumptions, analyze evidence, and form their own informed opinions.
- Nurture creativity: Students are encouraged to explore their imaginations, experiment with different ideas, and express themselves in unique ways.
- Develop lifelong learning skills: Twaddle-Free Education emphasizes the importance of curiosity, adaptability, and a lifelong commitment to learning.
- Foster collaboration: Students learn to work together effectively, share ideas, and support each other's learning.
- Embrace diversity: Twaddle-Free Education celebrates diversity of perspectives, cultures, and experiences, and recognizes the value of learning from others.

Benefits of Twaddle-Free Education

The benefits of Twaddle-Free Education are far-reaching and long-lasting. Students who embrace this approach will:

- Develop higher-Free Download thinking skills
- Become more creative and innovative
- Be better prepared for college and career
- Cultivate a lifelong love of learning
- Become more engaged and responsible citizens


How to Implement Twaddle-Free Education

Twaddle-Free Education can be implemented in any classroom, regardless of grade level or subject matter. Here are a few tips:

- Encourage questioning: Ask open-ended questions that require students to think critically.
- Provide opportunities for creativity: Allow students to express their learning in different ways, such as through projects, presentations, and writing.
- Foster collaboration: Create opportunities for students to work together on projects and assignments.
- Use real-world examples: Connect learning to real-world situations to make it more relevant and engaging.
- Be flexible: Adapt your teaching style and curriculum to meet the needs of your students.

Twaddle-Free Education is not just a new approach to teaching; it is a transformative movement that has the power to unlock the true potential of students. By embracing critical thinking, creativity, and lifelong learning, we can empower students to become confident, capable, and successful individuals who are equipped to meet the challenges of the 21st century and beyond.

Join the Twaddle-Free Education movement today and be part of the change that will shape the future of education.




A Twaddle-Free Education: An Introduction to Charlotte

Mason's Timeless Educational Ideas by Deborah Taylor-Hough

🚖 🚖 🚖 🚖 4.4 out of 5		
Language	:	English
File size	;	458 KB
Text-to-Speech	:	Enabled
Screen Reader	:	Supported
Enhanced typesetting	:	Enabled
Word Wise	:	Enabled
Print length	:	149 pages
Lending	:	Enabled





The Quintessential American Cook: A Culinary Journey with Duncan Hines

Prologue: The Man Behind the Name Duncan Hines, a name synonymous with American dining, was born in 1880 into a humble farming family in Bowling...

ver your intellectual interest, there Graphic Guide for you



Introducing Romanticism: A Literary Guide to the Romantic Era

Romanticism was a literary movement that emerged in the late 18th century and flourished in the early 19th century. It was a reaction against the...