
Everything You Should Know Before Traveling To Nicaragua

Nicaragua is a beautiful and diverse country with a rich history and culture. It's a popular destination for tourists from all over the world, and for good reason. Nicaragua has something to offer everyone, from stunning beaches and volcanoes to ancient ruins and vibrant cities.

If you're planning a trip to Nicaragua, it's important to do your research and make sure you're prepared. Here are a few things you should know before you go:



Traveling to Nicaragua: Everything You Should Know Before Traveling to Nicaragua by Donald Murray

★★★★★ 4.5 out of 5
Language : English
File size : 37573 KB
Text-to-Speech : Enabled
Enhanced typesetting : Enabled
Print length : 64 pages
Lending : Enabled
Screen Reader : Supported



Visa and Entry Requirements

Citizens of most countries do not need a visa to enter Nicaragua for tourism purposes. However, you will need a valid passport that is valid for at least six months beyond your intended date of departure. You will also need to fill out an immigration form upon arrival.

If you are planning to stay in Nicaragua for more than 90 days, you will need to apply for a visa in advance. You can do this at your nearest Nicaraguan embassy or consulate.

Currency

The official currency of Nicaragua is the córdoba (NIO). You can exchange currency at banks, exchange bureaus, and hotels. It is also possible to use US dollars in many tourist areas.

Credit cards are accepted in most major cities and tourist destinations. However, it's always a good idea to have some cash on hand in case of emergencies.

Safety

Nicaragua is generally a safe country to travel in. However, as with any destination, it's important to be aware of your surroundings and take precautions to avoid becoming a victim of crime.

Here are a few safety tips to keep in mind:

- Be aware of your surroundings and avoid walking alone at night.
- Keep your valuables safe and don't carry large amounts of cash.
- Be careful when using ATMs and avoid using them at night.
- If you are robbed, do not resist and give up your belongings.
- Report any crimes to the police.

Attractions

Nicaragua has a wide variety of attractions to offer tourists, including:

- Stunning beaches: Nicaragua has some of the most beautiful beaches in Central America. The Corn Islands are a popular destination for beachgoers, as they offer white-sand beaches, crystal-clear waters, and lush vegetation.
- Volcanoes: Nicaragua is home to several volcanoes, including the active Masaya Volcano. You can hike to the summit of Masaya Volcano and see the lava flowing inside the crater.
- Ancient ruins: Nicaragua is home to several ancient ruins, including the pre-Columbian city of León Viejo. León Viejo was declared a UNESCO World Heritage Site in 2000.
- Vibrant cities: Nicaragua's cities are full of life and culture. Managua is the capital of Nicaragua and the largest city in the country. Granada is a beautiful colonial city with charming architecture and cobblestone streets.

Things to Do

There are many things to do in Nicaragua, including:

- Surfing: Nicaragua is a great place to go surfing. There are several surf breaks along the Pacific coast, and the waves are typically consistent and uncrowded.
- Hiking: Nicaragua has several hiking trails, including the Mombacho Volcano Trail. The Mombacho Volcano Trail is a challenging hike, but it offers stunning views of the surrounding countryside.

- Fishing: Nicaragua is a great place to go fishing. You can fish in the Pacific Ocean, the Caribbean Sea, or Lake Nicaragua. There are a variety of fish species available, including marlin, tuna, and snapper.
- Exploring: Nicaragua is a great place to explore. You can visit ancient ruins, explore colonial cities, or hike through the rainforest. There's something for everyone in Nicaragua.

Itinerary

If you're planning a trip to Nicaragua, here is a suggested itinerary:

- Day 1: Arrive in Managua and check into your hotel. Visit the National Palace of Culture and the Rubén Darío National Museum.
- Day 2: Take a day trip to Masaya Volcano. Hike to the summit of the volcano and see the lava flowing inside the crater.
- Day 3: Visit the ancient ruins of León Viejo. León Viejo was declared a UNESCO World Heritage Site in 2000.
- Day 4: Take a day trip to Granada. Granada is a beautiful colonial city with charming architecture and cobblestone streets.
- Day 5: Go surfing at one of Nicaragua's many surf breaks. The waves are typically consistent and uncrowded.
- Day 6: Hike the Mombacho Volcano Trail. The Mombacho Volcano Trail is a challenging hike, but it offers stunning views of the surrounding countryside.
- Day 7: Go fishing in the Pacific Ocean, the Caribbean Sea, or Lake Nicaragua. There are a variety of fish species available, including marlin, tuna, and snapper.


Day 8: Depart from Managua.

Tips

Here are a few tips for traveling to Nicaragua:

- Learn some basic Spanish. Spanish is the official language of Nicaragua, and it will be helpful to know some basic phrases.
- Be prepared for the heat. Nicaragua is a tropical country, and the weather can be hot and humid. Be sure to drink plenty of water and wear sunscreen.
- Be prepared for the rain. Nicaragua has a rainy season that runs from May to October. Be sure to pack a raincoat or umbrella.
- Be respectful of the local culture. Nicaragua is a conservative country, and it is important to be respectful of the local culture. Dress modestly and avoid public displays of affection.
- Have fun! Nicaragua is a beautiful and diverse country with a lot to offer. Be sure to have fun and explore all that Nicaragua has to offer.


I hope this guide has been helpful. If you have any questions, please feel free to leave a comment below.



Traveling to Nicaragua: Everything You Should Know Before Traveling to Nicaragua by Donald Murray

★★★★ 4.5 out of 5
Language : English
File size : 37573 KB
Text-to-Speech : Enabled
Enhanced typesetting: Enabled
Print length : 64 pages
Lending : Enabled





The Quintessential American Cook: A Culinary Journey with Duncan Hines

Prologue: The Man Behind the Name Duncan Hines, a name synonymous with American dining, was born in 1880 into a humble farming family in Bowling...



Introducing Romanticism: A Literary Guide to the Romantic Era

Romanticism was a literary movement that emerged in the late 18th century and flourished in the early 19th century. It was a reaction against the...